

## NCERT Solutions for 4th **Class Environmental** Studies Chapter 11-National Council Of Educational Research And Training Valley Of Flowers









## **NCERT Solutions for 4th Class Environmental Studies Chapter** 11-Valley Of Flowers

Class 4: Environmental Studies Chapter 11 solutions. Complete Class 4 Environmental Studies Chapter 11 Notes.

### NCERT Solutions for 4th Class Environmental Studies **Chapter 11-Valley Of Flowers**

NCERT 4th Environmental Studies Chapter 11, class 4 Environmental Studies Chapter 11 solutions

PAGE NO. 84



## 1. Now close your eyes and imagine that you have reached such a place. How does it feel? Which songs do you feel like singing?

**Ans.** I feel very nice. Here is a song which I would like to sing:

"Well, flowers come in green and pink and red

And they sleep all day in their little flower beds

But the little dandelion grows wild and free

With her uncles and her cousins and the whole family"

#### 2. Have you ever seen so many flowers growing together anywhere? Where?

**Ans**. Yes, I saw so many flowers growing together. I saw them in the garden of my school

#### 3. How many differently coloured flowers have you seen?

**Ans.** I have seen flowers of several colours.

#### 4. Write their colours.

**Ans.** They are red, yellow, black, blue, pink, white.

#### 5. Now you were just left counting, weren't you?

**Ans.** Yes, but it is not possible to count the flowers in a garden as they are countless.

## 6. Are there any things in your house which have designs of flowers made on them-like clothes, sheets, vases, etc.?

**Ans.** Yes, there are several things in my house that have designs of flowers. These are my book cover, bed-sheets, pillow cover, etc.

#### 7. Draw your own design in your notebook and colour it as well.

Ans.







8. Look at the designs made by your friends as well.

Ans. The design made by my friend—



PAGE NO. 86


1. Here are some pictures of flowers. Mark a (/) on the flowers which you recognise. Write their names too if you know.




## **©IndCareer**



Ans.







2. From the picture given above and other flowers that you know, give names of two flowers which

Grow on trees \_\_\_\_\_ \_\_\_\_

Grow on bushes

Grow on creepers \_\_\_\_\_ \_\_

Grow on water plants \_\_\_\_\_ \_\_





Bloom only at nig	ht	
Bloom in the day a	and close at night	
Which you can red	cognize by their scent,	_
even with your ey	es closed	
Which bloom all th	ne year round	<u></u>
Ans.		
Grow on trees Gulmohar	Kadamb	
Grow on bushes Hibiscus		Rose
Grow on creepers Champa	Snow white	
Grow on water plan Water Lilly	its	Lotus
Bloom only at night Jasmine	Night Queen	
Bloom in the day ar Sunflower	nd close at night (Raat k i rani) Lotus	
Which you can reco	ognize by their	Rose
scent, even with yo Kumudini	ur eyes closed Which bloom all the year round	Rose
Which flower bloom Marigold	only in Tulip	
certain months		





3. Are there any trees or plants which never have any flowers? Find out and write.

Ans. Money plant, conifers

**PAGE NO. 87** 

Why This?

1. Have you ever seen a board like this put up anywhere?



**Ans**. Yes I have seen this type of board in the gardens and the public parks.

2. Do people pluck flowers even when this board is there?

**Ans.** No, usually people do not pluck flowers if this type of board is there.

3. Why do you think they do this?

**Ans**. Some people obey the rules while some do not.

4. Should they do this?

**Ans**. Yes, they should obey the rules.

5. What would happen if everybody plucked flowers?





**Ans.** There would be no flowers to make the world of gardens and parks beautiful.

NCERT 4th Environmental Studies Chapter 11, class 4 Environmental Studies Chapter 11 solutions

PAGE NO. 88

Let Us Look Closely

Children who can bring flowers may bring one or two flowers to class. Remember that you must collect only fallen flowers. Do not pluck any flower. Make groups of three or four children and look at one flower carefully—

1. What is the colour of the flower?

Ans. Red

2. What kind of a scent does it have?

**Ans**. It has a lovely scent.

3. What does it look like-a bell, a bowl, a brush or anything else?

**Ans**. It has a bowl shape.

4. Do these flowers grow in bunches?

**Ans.** No, usually they do not grow in bunches.

5. How many petals does it have?

**Ans.** About 40 to 100

6. Are all the petals joined together or separate?

**Ans.** Petals are separate.

7. Outside the petals, can you see any green leafy structure? How many are there?

**Ans.** Yes. They are four.





8. Inside the petals, in the middle of the flower, can you see some thin structures? Write its colour.

**Ans.** Yes. The colour of this structure is pink-red.

9. When you touch these, do you find a powdery thing on your hands?

Ans. Yes.

NCERT 4th Environmental Studies Chapter 11, class 4 Environmental Studies Chapter 11 solutions

**PAGE NO. 89** 

#### **Blooming Buds**

1. What differences do you find between a flower and a bud?

**Ans.** A flower is bigger than a bud. A bud shape is pointed and smaller in size, while a flower is larger and open.

2. Draw the picture of a bud and its flower in your notebook.

Ans.



3. Can you tell how many days will a bud take to bloom into a flower? Let us try and find out.





(a) Choose a bud that is growing on a plant and look at it everyday. Write the name of the plant.

**Ans.** It takes about 4 to 5 days. This was a rose plant.

(b) When you first saw this bud, the date was . Now when the bud has bloomed into a flower, the date is .

**Ans**. When I first saw this bud, the date was 1st February Now when the bud has bloomed into a flower, the date is 5th February.

(c) How many days did the bud take to become a flower?

Ans. It took 5 days.

4. Ask your friends the names of the different flowers that they have seen. How much time did it take their buds to become flowers?

**Ans**. China rose takes about seven days. Sunflower takes about seven to eight days.

5. Also observe how many days the same flower took to dry.

**Ans**. Sunflower takes about 30 to 40 days to become dry and Chine Rose takes about 30 days to become dry.

NCERT 4th Environmental Studies Chapter 11, class 4 Environmental Studies Chapter 11 solutions

PAGE NO. 90

Flowers Are Even Eaten

1. Are flowers cooked in your home as a dry vegetable, a gravy dish or as a 'chutney?

**Ans**. Yes, flowers of some plants are cooked as a dry vegetable, a gravy dish or as chutney.

2. Find out which flowers are used for these?





**Ans.** Flowers of banana, sahjan, kachnar, etc. are used as vegetables and gravy. Flowers of Shefalika is used for making chutney.

#### Flowers in Medicines

3. Can you name any two flowers which are used in medicines?

**Ans.** Rose and cedar are used in medicines.

4. How is rose water used in your house?

Ans. Rose water is used as a medicine. It is also used to mix with sweets and lassi.

Colours from Flowers

5. Find out and write the names of some more flowers that are used to make colours.

Ans. Rose and China Rose are used to make colours.

6. Can you think of any such colour of which there is no flower?

**Ans.** I think there are no flowers which have silver and grey colour.

7. Write the names of such flowers which are used to make scents.

**Ans.** Rose, jasmine and many other flowers are used to make scents.

PAGE NO. 92

Other Uses—

1. Have you ever read or heard any songs about flowers? Let us sing this song—

"अच्छी मालन, मेरे बन्ने का बना ला सेहरा, बागे जन्नत गई मालन मेरी फूलो के लिए, फूल न मिले तो कलियों का बना ला सेहरा।"

"Good gardener, make for my Banna a garland of flowers; <a href="https://www.indcareer.com/schools/ncert-solutions-for-4th-class-environmental-studies-chapter-11-valley-of-flowers/">https://www.indcareer.com/schools/ncert-solutions-for-4th-class-environmental-studies-chapter-11-valley-of-flowers/</a>





She went looking for flowers in the garden in heaven;

Make a garland of flower-buds if there are no flowers..."

Ans. Yes.

#### Talk About It

2. Do you know when such songs are sung?

**Ans.** Such songs are sung on the occasions of marriage.

3.Do you or anybody else at home know other such songs?

**Ans.** My sister, aunty and mother know several such songs.

4. Collect some songs, poems, etc. on flowers.

Ans. Do it yourself

5. Are any special flowers used on certain occasions by your elders? Make a list of different occasions and the flowers used

Ans.

Occasion	Name of flower	
Friendship day	Pink and Red Rose	
Birthday	Rose, tulip	
Marriage Anniversary	Bouquet	
Valentine Day	Red Rose	
Cemeteries	Bouquet	
Religious ceremony	Marigold	

#### PAGE NO. 93

Have you ever seen anyone selling flowers anywhere? If there are any flower-sellers nearby ask them these questions and write—





1. What are the different flowers that they sell? Ask them the names of three flowers.

Ans. They sell rose, jasmine and dahlia.

2. Where do they bring these flowers from?


**Ans.** They bring these flowers from gardens and horticulture farms.

3. Why do people buy flowers?

Ans. People buy flowers for decoration, worship and to gift them. •

4.In what forms do flower sellers sell their flowers? Tick mark the boxes below:

Ans.



5. Any other form that you have seen.

Ans. Sellers sell flower in the form of Gajra.

6. Find out the prices of these different forms.





- (i) One garland
- (ii) One Strand
- (iii) One flower

**Ans.** The prices are, usually, as follows

- (i) One garland Rs 50/-
- (ii) One Strand Rs 20/-
- (iii) One flower Rs 5/-

## 7. Has the flower-seller learnt to make bouquets or garland of flowers from anybody? From whom?

**Ans.** Generally they learn to make bouquets or garland of flowers from their elders.

8. Would they like the other members of their family to do this work? Why?

**Ans**. Yes, they would like the other members of their family to do this work because this work also provides good income.

NCERT 4th Environmental Studies Chapter 11, class 4 Environmental Studies Chapter 11 solutions







# Chapterwise NCERT Solutions for Class 4 Environmental Studies:

- Chapter 1. Going to School
- Chapter 2. Ear to Ear
- Chapter 3. A Day with Nandu
- Chapter 4. The Story of Amrita
- Chapter 5. Anita and the Honeybees
- Chapter 6. Omana's Journey
- Chapter 7. From the Window
- Chapter 8. Reaching
   Grandmother's House
- Chapter 9. Changing Families
- Chapter 10. Hu Tu Tu, Hu Tu Tu
- Chapter 11. The Valley of Flowers
- Chapter 12. Changing Times
- Chapter 13. A River's Tale
- Chapter 14. Basva's
   FarmChapter

- Chapter 15. From Market to Home
- Chapter 16. A busy Month
- Chapter 17. Nandita in Mumbai
- Chapter 18. Too Much Water,
   Too Little Water
- Chapter 19. Abdul in the Garden
- Chapter 20. Eating Together
- Chapter 21. Food and Fun
- Chapter 22. The World in my Home
- Chapter 23. Pochampalli
- Chapter 24. Home and Abroad
- Chapter 25. Spicy Riddles
- Chapter 26. Defence Officer:
   Wahida
- Chapter 27. Chuskit Goes to School





## **About NCERT**

The National Council of Educational Research and Training is an autonomous organization of the Government of India which was established in 1961 as a literary, scientific, and charitable Society under the Societies Registration Act. The major objectives of NCERT and its constituent units are to: undertake, promote and coordinate research in areas related to school education; prepare and publish model textbooks, supplementary material, newsletters, journals and develop educational kits, multimedia digital materials, etc. Organise pre-service and in-service training of teachers; develop and disseminate innovative educational techniques and practices; collaborate and network with state educational departments, universities, NGOs and other educational institutions; act as a clearing house for ideas and information in matters related to school education; and act as a nodal agency for achieving the goals of Universalisation of Elementary Education. In addition to research, development, training, extension, publication and dissemination activities, NCERT is an implementation agency for bilateral cultural exchange programmes with other countries in the field of school education. Its headquarters are located at Sri Aurobindo Marg in New Delhi. Visit the Official NCERT website to learn more.

